

Sports & Gaming Platform

Change the game!

Powered By



Problem



- Entertainment opportunities lacking for the youth of Bangladesh.
- Local players still remain unknown to our current generation.
- Sports Data of many local competitions are not easily accessible.
- No easy way exists to play skill based real money games.



A mobile platform where users can play games to



Make Money by winning games

or competitions



Engage Socially

by playing with friends, family and co-workers



Know Local Players

by turning our data into insights

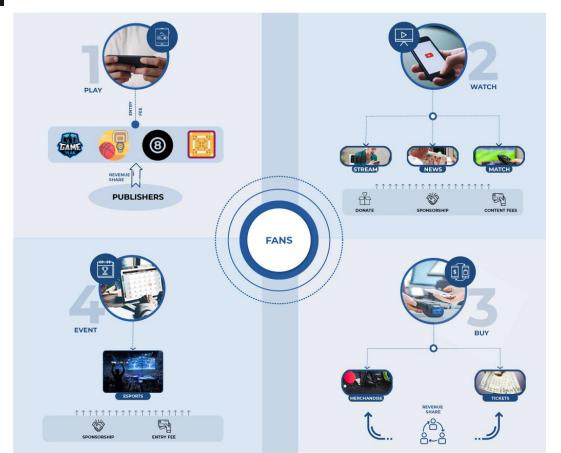


Release Stress

by playing casual interactive games







Team





Sanzar Adnan Alam
Founder, CEO
MS (USA), BSc. in
Computer Science. 5+
years development
experience



Fahad Wahid **Lead Developer**7+ Years Software

Development
experience for Local
& Foreign clients



Md. Tanzilur Rahman **Project Manager**5+ Years Web

Development

experience and

managing projects



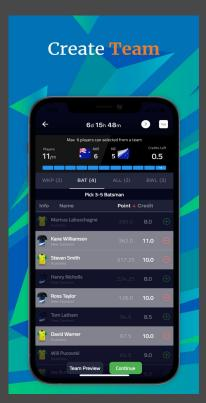
Tanzil Ahmed

Marketing Manager
6+ years with multinational companies doing Marketing
& user acquisition planning in Bangladesh

Product





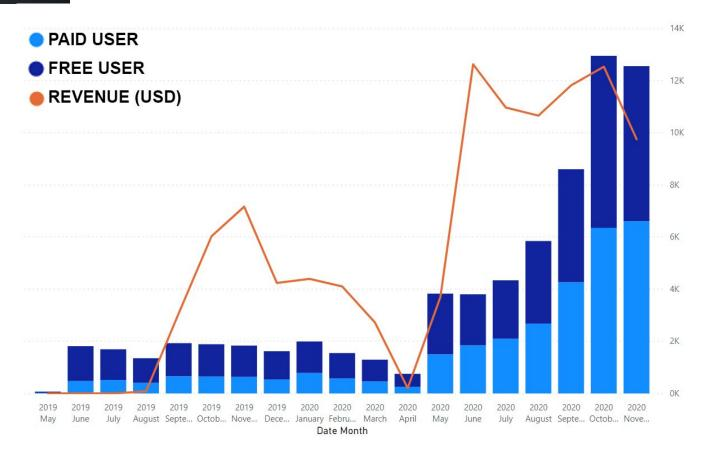






Journey So Far





Market Size



90,000,000+

50,000,000+

2,500,000+

Mobile Internet User *
Total Available Market

Interested in Game & Sports **
Serviceable Available Market

5% of Service Available Market Serviceable Obtainable Market

\$1,909

\$159.08

8.30% = \$13.20

Bangladesh Per Capita Income

Average Monthly Income

People spend on Sports & Leisure Monthly ***

^{*} Source: Bangladesh Telecommunication Regulatory Commission

^{**} Source: ICC's survey: The World of Cricket - Global Market Research

^{***} Source: NUMBEO cost of living.



Business Model

At least **10** Paid Contests for Each Games Entry Fee USD 0.15 – 1.5

We make at least 15% gross profit from each paid contests!



Financial Projection

	Y1	Y2	Y3	Y4	Y5
Paid Game Reach	360,000.00	936,000.00	1,123,200.00	1,347,840.00	1,617,408.00
Free Game Reach	2,160,000.00	5,616,000.00	6,739,200.00	8,087,040.00	9,704,448.00
Revenue	211,770.00	550,593.00	660,706.00	792,848.00	951,417.00
Expenses					
Prize Distribution	169,421.00	440,479.00	429,459.00	515,352.00	665,992.00
Marketing	26,315.29	26,315.29	28,946.82	31,841.51	35,025.66
Operating Cost	51,529.41	51,529.41	54,105.88	56,811.18	59,651.74
Total Expenses	247,265.71	518,323.71	512,511.71	604,004.68	760,669.39
Net Profit	-\$35,495.71	\$32,269.29	\$148,194.29	\$188,843.32	\$190,747.61

Competition









DREAM11

Fantasy Premier League





GROUPS









Competitive Advantage





First to Market

for Fantasy Sports app in both iOS & Android platform



Technology

brand new Flutter framework to offer best user experience



User Incentive

make money & get paid within 48 hours



Customer Support

we are available during and after office hour to assist our users



Games

option to play interactive games to win rewards



Legal

as per the public gambling act, 1867 being game of skill, it is not gambling

User Testimonial





Best fantasy app in BD. The team is promising and enthusiastic. They are smart enough to connect with their followers.

Sanwar Rahman



Its maybe the best app of BD I've used so far...and they're much promising.

Shohaib Rafi



You guys are doing awesome. Idea of Including Bangladesh local football in their platform is amazing and we are now able to know our football team.

Aminul Shaon

The ASK



USD 200,000

We are looking for 200K USD in funds to make our product market fit, maintain operating cost and launch a powerful marketing campaign which will last for approximately 16-20 months.





Admin Cost 30,000 USD





If you have any other proposals or ideas please contact us.

You can find us at +8801708123433 & connect@gamechanger.live







